Switches





Switches

We have expanded our line to cover all of your manual switch needs.

BEP Marine now offers a full line of manual switches including: toggle, rocker, push/pull, push-button, solenoids, and relays. The comprehensive selection ensures that BEP has the right switch to meet your needs. All of our switches are shock and weather resistant and built for harsh marine and industrial environments. In addition, common applications are associated with each style to simplify selection. BEP switches are available in the following classifications:



SPST

Single Pole, Single Throw:

- Turns a single circuit on and off
- 1 input and 1 output terminals



SPDT

Single Pole, Double Throw:

- Turns one of two circuits on and off
- 1 input and 2 output terminals



DPST

Double Pole, Single Throw:

- Turns two circuits on simultaneously
- 2 input and 2 output terminals
- Each input terminal has a dedicated output terminal



DPDT

Double Pole, Double Throw:

- Turns one circuit in each of 2 pairs of circuits
- 2 input and 4 output terminals
- Enables different modes of operation on a circuit

Action	Style	Primary Use
SPST	Off-On	Lights
SPST	Off-(On)	Horn
SPDT	On-Off-On	Nav Lights
SPDT	(On)-Off-On	Bilge Pump
SPDT	On-Off-(On)	Bilge Pump
SPDT	(On)-Off-(On)	Trim Tabs
SPDT	On-On	Hallway Lights

Action	Style	Primary Use
DPST	Off-On	Nav Lights
DPST	Off-(On)	Dual Horns
DPDT	On-Off-On	Nav Lights
DPDT	(On)-Off-On	Dual Wipers
DPDT	On-Off-(On)	Dual Wipers
DPDT	(On)-Off-(On)	Hatches
DPDT	On-On	Hallway Lights



Switches

Contura Switches

- Shock and weather resistant for use in harsh marine and industrial environments
- Compatible with 12V and 24V systems, rated for up to 20A (12V)
- · Standard or illuminated actuators
- Mount in BEP Rocker/Contura switch brackets

Ideal for:

Interior and Exterior Lighting

Trim Tabs

Power Hatches

Horns

Wipers





() = Momentary

Contura and Rocker Switch Mounting Brackets

- Mount multiple Contura or Rocker style switches in one opening
- Provides a neat, finished appearance on dash or panel surfaces



3

Rocker, Contact, and Push Button **Switches**

Rocker Switches

- Shock and weather resistant for use in harsh marine and industrial environments
- · Available in 12V and 24 volt system configurations
- 10A, 20A, and heavy duty 25A (12V) rated options
- · Standard and illuminated actuators

Ideal for:

Interior and Exterior Lighting

Horns

Wipers

Trim Tabs

Power Hatches





() = Momentary

Contura and Rocker Switch Mounting Brackets

- · Mount multiple Contura or Rocker style switches in one opening
- · Provides a neat, finished appearance on dash or panel surfaces



1001718

Plug



1001717 Single



1001703 End (L or R)



1001702 Double



1001701 Triple (plug included)

Contact Switches

- Universal applications for marine and industrial environments
- Choose from red or black actuator styles

Part # 1001401 1001402 SPST Type Action Off-(On) Off-(On) Nominal Voltage 12V DC 12V DC Ratings 10A at 12V DC 10A at 12V DC **Termination Type** 1/4" blades 1/4" blades **Button Color** Red Black

() = Momentary

Ideal for:

Other Momentary Applications

Horns

Ideal for: Horns

Push Button Switches and Caps

- Offered in a variety of weather resistant options to suit any application environment
- Suitable for 6–36V system configurations with up to 35A ratings (12V)
- · Momentary actuation ideal for use with horns
- Optional weather proof rubber caps available with threaded or press-on installation



() = Momentary

Push Button Caps







Screw Fit Screw Fit Press Fit

5

Toggle Switches

Toggle Switches

- Shock and weather resistant for use in harsh marine and industrial environments
- Available in 12V and 24 volt system configurations
- 10A and heavy duty 25A (12V) rated options
- · Standard or illuminated actuators

Ideal for:

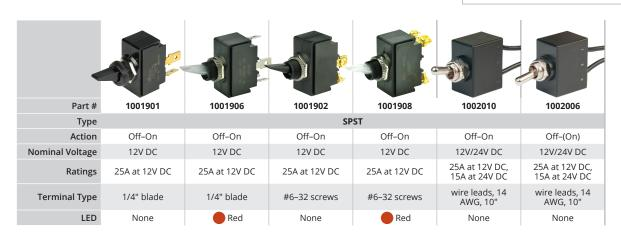
Interior and Exterior Lighting

Horns

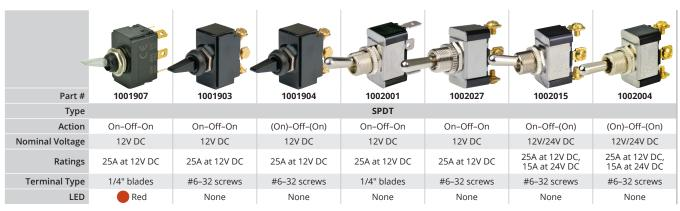
Wipers

Trim Tabs


Power Hatches

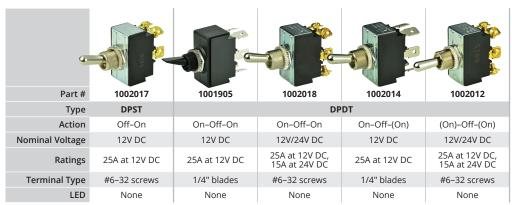






() = Momentary





Sealed Dipped Switches



() = Momentary

Toggle Switch Boots

- UV resistant, resists cracking and discoloration
- Full boot provides maximum protection. IP67 rated, will withstand saltwater and fresh water immersion up to 30 min.
- · Tipless boot provides increase weather resistance while retaining the look of the stainless actuator



1002019 Tipless



Full

7


Push Pull, and Ignition Switches

Push-Pull Switches

- Push-Pull switches are well suited for managing a variety of single or multiple circuit lighting applications
- Shock and weather resistant for use in harsh marine and industrial environments
- Suitable for 6–36V system configurations with up to 10A ratings (12V)


Ideal for:

Single or multiple circuit lighting applications



1001301 1001304 1001305 Part # Туре SPDT Action Off-On1-On2 Off-On1-On1&2 Off-On1&2-On1&3 Nominal Voltage 6-36V DC 6-36V DC 6-36V DC Ratings 10A at 12V DC 10A at 12V DC 10A at 12V DC **Termination Type** #8-32 screws #8-32 screws #8-32 screws

Pull Switch





Ignition Switches

- Available in a variety of Off/On/Accessory/Ignition configurations to suit specific applications
- Suitable for 6–36V DC system configurations
- All ignition switches include 2 keys








toll free 800.307.6702 BEP | bepmarine.com

Alarm, Master Disconnect, Dimmer, Kill, Indicator and Solenoid **Switches**

Alarm

- A convenient way to add alarm functionality to your dash or panel
- Buzzer sounds and bright red light illuminates when voltage is present
- For use with temperature, oil pressure, and engine warning alarm kits




Master Disconnect

- · Compact lever-operated battery disconnect switch
- Rated for 175A for use in 12V DC systems
- Suitable for 6-36V DC system configurations
- Includes face plate



Dimmer Switches

- Easily control the brightness of incandescent bulbs from dim to bright
- · Not intended for use with LED lights



Kill Switch

- Ideal for adding engine-stop safety to older boats
- Available as a switch & lanyard combo, or replacement lanyard only



LED Pilot Indicator

- This 12V solid-state LED never needs replacement
- Feature bright chrome-plated body, washer and hex nut
- · Polarized quick connect terminals for ease of wiring
- · Available in Amber, Red, Green, and Blue



Solenoids

- Remotely switch high amperage loads with a low amperage on-off switch
- Rated from 65A up to 100A for use in 12V DC systems
- Available with steel and PVC coated housings





toll free 800.307.6702 BEP | bepmarine.com 11

We've got you covered.



For decades Ancor, BEP, Blue Sea Systems, CZone, Lenco, Marinco, Mastervolt and ProMariner have worked independently to provide innovative electrical products. Now the eight companies are working together to offer comprehensive electrical solutions for marine and mobile applications.

Providing more than products. Providing Solutions.

ANCOR

Wire & Cable
Wire Management
Terminals & Lugs
Tools & Testers
Lighting

ancorproducts.com

BEP

Battery Management Connectors & Insulators Circuit Protection Power Distribution Panels Meters

bepmarine.com

BLUE SEA

Power Conversion
Battery Management
Circuit Protection &
Switches
Connectors & Insulators
Power Distribution
Meters



Digital Switching czone.net



Trim Tabs
Actuators
Hatch Lifts
lencomarine.com

MARINCO

Shore Power
DC Power Connections
Power Conversion
Battery Management
Wiper Systems
Horns
Lighting
Ventilation
marinco.com

MASTERVOLT

Power Conversion Batteries Digital Switching Battery Management Transformers Alternators mastervolt.us

ParkPower by Marinco

bluesea.com

AC Detachable Power DC Power Connection park-power.com

Progressive Industries

Surge Protection progressiveindustries.net

ProMariner[™]

Waterproof Battery Chargers Vented Battery Chargers Inverters Combis Isolators Accessories promariner.com

